

The largest-ever survey of its kind reveals best practices for organizational health, rankings of the top 150 companies, and the best industries to work for in America.





THE LOWEST- AND HIGHEST- SCORING INDUSTRY SECTORS

employee responses to 22 survey questions.

# We found great companies in every sector, but on average here is what employees reported:



### Less entrepreneurial

**TELECOMMS** 

Operational inefficiencies

Lower sense of purpose

**GOVERNMENT** 

**UTILITIES AND** 

Unclear direction



Execution focus **CONSTRUCTION** 

HOSPITALITY,

**RECREATION** 

Low levels of frustration

**ENTERTAINMENT,** 

Communicative team environment

**LOGISTICS AND** 

**REAL ESTATE** 

Entrepreneurial environment

IN COLLABORATION WITH



### **EDUCATION** Pay concerns

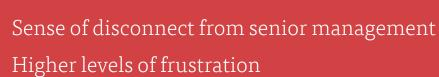
**MANUFACTURING** 

Training

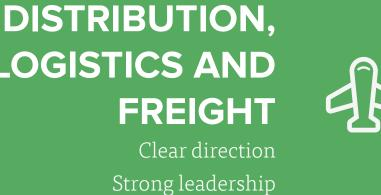



Fair pay

Good training



**INFORMATION TECHNOLOGY** 





**POSITION** 

### Lower sense of purpose Training

THE 10 TOP WORKPLACES

Good training

**FINANCIAL SERVICES** 

**AND INSURANCE** 

Strong leadership



US EMPLOYEES

## **NAME HQ CITY**

IN AMERICA

1	QUICKEN LOANS WWW.QUICKENLOANS.COM	DETROIT, MI	5,159
2	THE CONTAINER STORE WWW.CONTAINERSTORE.COM	COPPELL, TX	5,000
3	ANADARKO PETROLEUM CORP. www.anadarko.com	THE WOODLANDS, TX	4,730
4	PARK PLACE DEALERSHIPS WWW.PARKPLACETEXAS.COM	DALLAS, TX	1,422
5	EOG RESOURCES, INC. www.eogresources.com	HOUSTON, TX	2,359
6	PIONEER NATURAL RESOURCES WWW.PXD.COM	IRVING, TX	3,198
7	MATTRESS FIRM www.mattressfirm.com	HOUSTON, TX	3,000
8	COYOTE LOGISTICS WWW.COYOTE.COM	CHICAGO, IL	1,148
9	KELLER WILLIAMS REALTY www.kw.com	HOUSTON, TX	80,000
10	NUSTAR ENERGY L.P. www.nustarenergy.com	SAN ANTONIO, TX	1,500
WHO'S IN THE TOP TEN?			



250

200







150

TOP WORKPLACES FUND PERFORMANCE INDEXED 100 TOP WORKPLACES FUND (INDEXED) S&P 500 (INDEXED) 50 NOV 2009 MAY 2010 NOV 2010 MAY 2011 **NOV 2011** MAY 2012 NOV 2012 **MAY 2013** WE FOUND THAT EMPLOYEE CONFIDENCE FELL FROM 56% TO 53%

the statement "I am confident about my future at this company," calculated on a 3-month moving average.

DURING THE YEAR.

The Employee Confidence Index is based on the percentage of responders who either agree or strongly agree with



DON'T GET CONNED BY SLEEP PODS AND GOURMET COFFEE.

WWW.TOPWORKPLACES.COM

FIND OUT WHAT IT MEANS TO BE A GREAT WORKPLACE AND GET A FULL LIST AT